SIX-SPINDLE AUTOMATIC LATHE

MORI-SAY 620AC





SIX-SPINDLE AUTOMATIC LATHE


MORI-SAY 620AC

Traditional cam automatic lathe of the high accuracy, rigidity and quickness. It is intended for the mass and series production of precise components from the bar stock.

CONSTRUCTION

Conception characteristics is the high accuracy and rigidity at machining 6 spindles 6 independent frontal slides 6 cross slides 4 compound slides in the $1^{\,st},\,2^{nd},\,4^{th}$ and 5^{th} stations Variable speed motors for machine speeds and feeds Hardened slide-ways of all slides Arrestment of the spindle drum by a triad of rims with spur gearing Display for programming and diagnostics of machine functions Absolute angular sensing device with programmable outputs Bar stock guide Work space lighting by fluorescent lamps Automatic two-circuit central lubrication Efficient device for swarf removal Quick-change disk cams for movements of frontal, cross and compound slides 4 safety clutches preventing from the slides


overloading



• Machine heart – spindle drum and central block of frontal slides

Quick-change operational cam





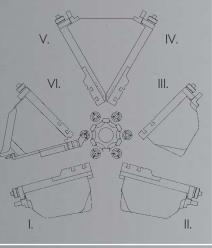
 Geneva mechanism of spindle drum indexing. By the cam alterable length of arm ensures the high dynamics of indexing.



 Tipping drive of working spindles enables an easy access to the interchangeable gear wheels of attachments and to the rocker arms of longitudinal and compound slides



 Back side of spindle drum with work spindles



 Arrangement of 6 independent cross slides



ADVANTAGES

Each frontal, cross and compound slide is controlled by an independent disk cam providing the possibility of the stroke adjustment on the rocker arm of the coresponding drive

Precise arrestment of the spindle drum is ensured by a triad of rims with spur gearing Mechanical control of the spindle drum arrestment

Possibility of the use of different types of automatic loaders and automatic magazines

Other mains voltage than 3 \times 400 V/50 Hz Possibility of the bar feeding and clamping in the 3 $^{\rm rd}$ station

Mounting of the bar stop in the 3rd station Mounting of the oriented stop of spindles Machine paint according to the customer's demand

Machine setting-up for a particular component of the customer

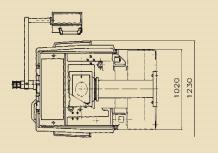
Various types of swarf conveyors Possibility of the connection to an

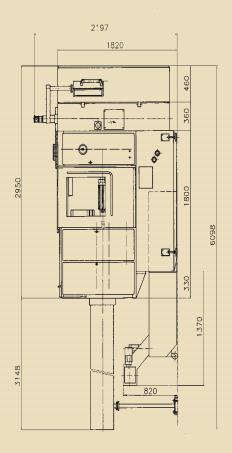
individual exhausting device or central exhausting system

Cams for cross and frontal slides are interchangeable

TECHNICAL DATA

MORI-SAY 620AC





STANDARD EQUIPMENT

- Spindle drum locking by a triad of rims with spur gearing
- SIMODRIVE SIEMENS variable speed motors
- PLC SIEMENS SIMATIC programmable logic controller, S 7.300 model
- 6 cross slides and 6 frontal slides
- = 4 compound slides in the $1\,{}^{st}\!,\,2^{nd}\!,\,4^{th}$ and 5^{th} stations
- Standard bar stock guide
- Feeding, clamping and bar stop in the 6th station
- 4 safety clutches preventing from the slides overloading
- Independent drive of the central block

MACHINE VERSIONS

MORI-SAY 620AC

 MORI-SAY 620SAC – machines with stop of spindles

OPTIONAL EQUIPMENT

- Feeding, clamping and bar stop in the 3rd station
- Device for the general stop of spindles 620SAC version
- Hydraulic oriented stop of spindles 620SAC version
- NC oriented stop of spindles 620SAC version
- Pick-up spindle with hydrauliccally controlled collet clamping
- Brake of the pick-up spindle
- Pick-up tool slide with a mechanical drive
- Tool holders
- Tapping and thread chasing attachments
- Thread rolling with two roller dies
- Attachment for outer polygon machining and thread milling
- Attachment for internal polygon machining
- Cams for frontal, cross and compound slides
- Necking-down attachment
- High-speed drilling attachment
- Rotary reaming attachment
- \blacksquare NC compound slides for the $4^{\mbox{\tiny th}}$ and $5^{\mbox{\tiny th}}$ stations
- Preparation for the automatic bar magazine
- Preparation for the oil mist exhaustion
- Selection of the equipment for swarfs carrying out and coolant in an independent sedimentation tank
- High-pressure coolant and tool wash-out
- Setting-up for a part machining and the machine acceptance in the TAJMAC-ZPS plant

		620AC	620SAC
Number of spindles			6
Inner dia of clamping tube	ømm	28	28
Bar stock dimension			
Round cross section	Ø mm	20	20
Hexagonal cross section	mm	17	17
Square cross section	mm	4	14
Pitch diameter of spindles	mm		180
Max. length of bar feeding	mm		100
Frontal slides – number		6	6
Range of working strokes I., II., IV. and V.	mm	68	68
Range of working strokes III., and VI. stations	mm	90	90
Cross slides – number		6	6
Adjustability	mm	13	13
Range of working strokes	mm	0 - 36	0 - 36
Compound slides – number		4	4
Range of working strokes I., II.	mm	0 – 5 I	0 – 5 I
Range of working strokes IV., V.	mm	0 - 55	0 - 55
Working cycle			
Working time	sec.	0.8 - 90	0.8 - 90
Idle time	sec.	0.5 - 0.8	0.5 - 0.8
Speed range of spindles	rpm	500 - 6 500	500 - 4 500
General stopping of spindles		no	yes
Motors			
Spindle motor	kW	9	9
Feed motor (for working times)	kW	7.5	7.5
Machine operational input	KW/kVA	19/21	19/21
Machine dimensions			
Machine total length			
– with bar stock guide	mm		6 098
– without bar stock guide	mm		3 000
Width	mm		230
Height	mm		2 197
Machine weight including standard equipment	kg		5 000

Description, illustrations and numerical data may not always correspond with the machine latest version.

	, , , ,
MANUFACTURER	HOLDING
TAJMAC-ZPS, a. s.	TAJMAC-MTM, S. p. A.
třída 3. května 1180	Via Gran Sasso 15
763 02 Zlín, Malenovice	20092 Cinisello Balsamo
CZECH REPUBLIC	ITALY
Tel.: +420 577 532 072	Tel.: + 39 02 66017878
Fax: +420 577 533 626	Fax: + 39 02 66011457
www.tajmac-zps.cz	www.tajmac-mtm.it
e-mail: info@tajmac-zps.cz	e-mail: info@tajmac-mtm.it